

PRODUCT DESCRIPTION

Mapestone PFS 2 Visco is a ready-mixed and ready-to-use powder mortar for the grouting of joints of external flagstone and block paving and road finishes suitable for vehicular traffic.

Mapestone PFS 2 Visco is a complementary product of Mapestone system, which allows to realize architectural stone paving with high durability even in environments subject to rain, to freeze and thaw cycles in the presence of de-icing salts and seawater (environmental conditions classified by EN 206 standard as XF4 and XS3).

Mapestone PFS 2 Visco is available in two versions: NEUTRAL, ideal for architectural flagstone and block paving made with light-colored stones and DARK GREY, ideal for architectural flagstones and block paving made with dark stones.

WHERE TO USE

Mapestone PFS 2 Visco is used for grouting joints in architectural paving and road finishes made from flagstones and concrete paving blocks.

Mapestone PFS 2 Visco has a low level of viscosity which allows it to grout gaps and joints and to flow easily onto all the contact surfaces between the screed and stone blocks and slabs. In doing so it eliminates any air pocket that form under the blocks and slabs when they are being laid, thereby improving adhesion between the stones and the screed.

TECHNICAL CHARACTERISTICS

Mapestone PFS 2 Visco is a ready-mixed, powder cementitious mortar made from selected aggregates in

a granulometric curve (maximum diameter 2 mm) and special additives.

Joints grouted with **Mapestone PFS 2 Visco** have much better performance characteristics than traditional systems and are resistant to freeze/thaw cycles and to the aggressive action of de-icing salts and seawater. **Mapestone PFS 2 Visco** reaches a high level of strength with excellent resistance to abrasion. **Mapestone PFS 2 Visco** is supplied ready-to-use and just needs to be mixed with water, which makes it particularly easy to use. This prevents mistakes caused by mixing the wrong amount of binders or aggregates. Such errors could affect the initial and final performance characteristics of the grout.

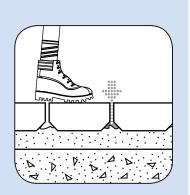
RECOMMENDATIONS

- Only apply Mapestone PFS 2 Visco if the temperature of the surrounding air, the substrate and the stones is between +5°C and +30°C.
- Mapestone PFS 2 Visco is a pre-mixed powder mortar; never add other binders or aggregates.
- Mix Mapestone PFS 2 Visco mechanically using a suitable equipment (such as with a vertical concrete mixer, a mixing drill or in a bucket with a worm-screw mixing attachment) with the recommended amount of water (approximately 3-3.5 litres per sack) for at least 3 minutes. Mixing by hand is not recommended.
- Apply Mapestone PFS 2 Visco the same day as installing the stone paving (using the "fresh on fresh" technique) i.e. before the installation screed has completely set.

Mapestone PFS 2 Visco



Mix Mapestone PFS 2 Visco with water only using a mixing attachment or cement mixer

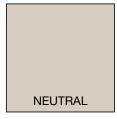





TECHNICAL DATA (typical values)

PRODUCT IDENTITY		
Consistency:	powder	
Colour:	NEUTRAL	
	DARK GREY	
Maximum grain size:	2 mm	
pH value:	approximately 12 at +20°C in saturated solution	
Bulk density (kg/m³):	approximately 1,750	
Modulus of elasticity:	approximately 30 GPa	
APPLICATION DATA (at +20°C - 50% R.H.)		
Mixing ratio:	3.0-3.5 litres per bag according to surrounding temperature	
Bulk density of blend (kg/m³):	2,000	
Mixing time:	3 minutes	
Application temperature range:	from +5°C to +30°C	

Strength	Compressive strength (MPa)	Flexural strength (MPa)
after 1 day	15	3
after 7 days	45	5
after 28 days	55	8





Due to the printing processes involved, the colours should be taken as merely indicative of the shades of the actual products

- To guarantee the durability of the paving, use Mapestone TFB 60 pre-mixed mortar to make the installation screed for the stones.
- We recommend including expansion and perimeter joints, where possible, along kerbs, pavements, around manholes and drains, along the lines of changes in slope and along rainwater run-off troughs. A maximum pitch area of 30 m² is recommended according to UNI 11322 standard.

APPLICATION PROCEDURE

To guarantee the durability of the paving, the substrate on which it is installed must be designed and prepared according to the stresses and loads the paving will have to withstand (e.g. a concrete floor slab with electro-welded reinforcement mesh). If existing joints have to be re-grouted, a design engineer must first make sure that the cause of deterioration (e.g. subsidence in the substrate, deterioration of the installation mortar, poor quality of the existing grouting) has been eliminated before grouting.

Preparing the joints

- Before pouring in the mortar, the stones must be wet and the joints must be clean and free of stagnant water and any uneven areas.
- Completely fill all the joints between the stones. The size of the joints depends on the size of the stones and must be at least 25 mm deep.

Preparation of the mix

- Mix the Mapestone PFS 2 Visco premixed mortar with 3.0 to 3.5 litres of water per sack (according to the surrounding temperature) in a vertical concrete mixer, with a mixing drill or in a bucket with a worm-screw mixing attachment for at least 3 minutes until it forms a fluid, well-blended slurry.
- Never mix the product by hand.
- Apply the mortar within 40 minutes of mixing at +20°C. At higher temperatures, workability times are considerably reduced.

Application of the mix

- Apply the mix at a temperature of between +5°C and +30°C.
- Grout the joints the same day as installing the stone paving (using the "fresh on fresh" technique) i.e. before the installation screed has completely set.
- Pour over the damp stones into the joints using a suitable container.
- Joints deeper than 25 mm may be filled in a single application.
- Clean the stone using conventional techniques before Mapestone PFS 2 Visco has completely hardened: residues of mortar may be removed by using a wet sponge. Then clean the paving with a light and steady jet of water or with a cleaning machine.
- Protect the grout for at least 12 hours after application from:
 - high temperatures, for example with damp jute sacks;
 - rain and freezing weather, for example with non-woven fabric or sawdust under thick nylon sheets.

The grout sets to foot traffic after 12-24 hours and to vehicle traffic after just 7 days at +20°C. If the temperature is lower than +15°C, the set to foot traffic and set to vehicle traffic times are considerably longer.

CONSUMPTION

The consumption of **Mapestone PFS 2 Visco** for installing architectural stone paving depends on the size and thickness of the stones and the width and depth of the joints.

Cleaning

Clean tools and stones with water before the product has completely hardened.

PACKAGING

Mapestone PFS 2 Visco is supplied in 25 kg bags, and is available in two colors: NEUTRAL and DARK GREY.

STORAGE

Mapestone PFS 2 Visco remains stable for 12 months if stored in a dry place protected from damp.

The product complies with the conditions of Annex XVII to Regulation (EC) N° 1907/2006 (REACH), item 47.

SAFETY INSTRUCTIONS FOR PREPARATION AND APPLICATION

Mapestone PFS 2 Visco contains cement which, in contact with sweat or other body fluids, causes an irritant alkaline reaction and allergic reactions to those predisposed. It can cause damage to the eyes. During use, wear protective gloves and goggles and take the usual precautions for handling chemicals. In case of contact with the eyes or the skin, wash immediately with plenty of water and seek medical attention.

For further and complete information about the safe use of our product please refer to the latest version of our Material Safety Data

PRODUCT FOR PROFESSIONAL USE.

WARNING

Although the technical details and recommendations contained in this product data sheet correspond to the best of our knowledge and experience, all the above information must, in every case, be taken as merely indicative and subject to confirmation after long-term practical application; for this reason, anyone who intends to use the product must ensure beforehand that it is suitable for the envisaged application. In every case, the user alone is fully responsible for any consequences deriving from the use of the product.

Please refer to the current version of the Technical Data Sheet, available from our website www.mapei.com

LEGAL NOTICE

The contents of this Technical Data Sheet ("TDS") may be copied into another project-related document, but the resulting document shall not supplement or replace requirements per the TDS in force at the time of the MAPEI product installation.

The most up-to-date TDS can be downloaded from our website www.mapei.com.

ANY ALTERATION TO THE WORDING OR REQUIREMENTS CONTAINED OR DERIVED FROM THIS TDS EXCLUDES THE RESPONSIBILITY OF MAPEI.

All relevant references for the product are available upon request and from www.mapei.com



An esample of flagstone grouted with PFS 2 Visco



An example of how to protect the paving





